February 2022

Wood-Ridge Market Insights

Wood-Ridge

FEBRUARY 2022

UNDER CONTRACT

UNITS SOLD

\$388K 15 \$567K \$555K \$455K Median Median Total Average Total Average **Properties** Price Price **Properties** Price Price 0% Change From Increase From Decrease From Increase From Feb 2021 Feb 2021 Feb 2021 Feb 2021 Feb 2021 Feb 2021

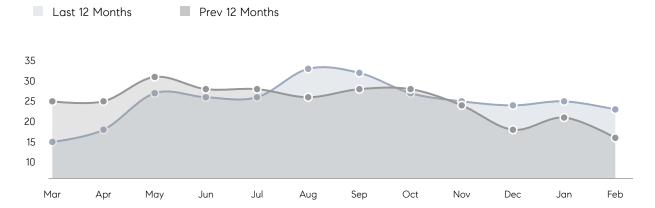
Property Statistics

		Feb 2022	Feb 2021	% Change
Overall	AVERAGE DOM	13	74	-82%
	% OF ASKING PRICE	101%	99%	
	AVERAGE SOLD PRICE	\$388,750	\$530,728	-26.8%
	# OF CONTRACTS	15	15	0.0%
	NEW LISTINGS	13	11	18%
Houses	AVERAGE DOM	13	28	-54%
	% OF ASKING PRICE	101%	100%	
	AVERAGE SOLD PRICE	\$388,750	\$520,000	-25%
	# OF CONTRACTS	12	6	100%
	NEW LISTINGS	10	4	150%
Condo/Co-op/TH	AVERAGE DOM	-	119	-
	% OF ASKING PRICE	-	98%	
	AVERAGE SOLD PRICE	-	\$541,456	-
	# OF CONTRACTS	3	9	-67%
	NEW LISTINGS	3	7	-57%

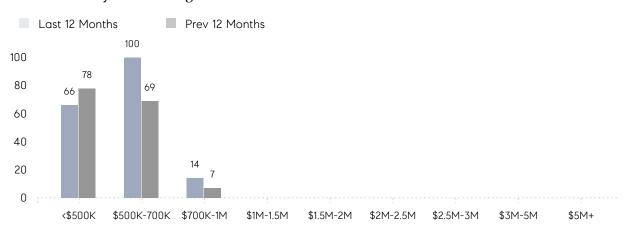
Wood-Ridge

FEBRUARY 2022

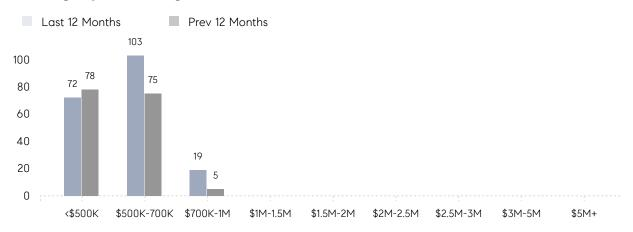
Monthly Inventory



Contracts By Price Range



Listings By Price Range



COMPASS



Compass makes no representations or warranties, express or implied, with respect to future market conditions or prices of residential product at the time the subject property or any competitive property is complete and ready for occupancy or with respect to any report, study, finding, recommendation or other information provided by Compass herein. Moreover, no warranty, express or implied, is made or should be assumed regarding the accuracy, adequacy, completeness, legality, reliability, merchantability or fitness for a particular purpose of any information, in part or whole, contained herein. All material is presented with the understanding that Compass shall not be deemed to provide legal, accounting or other professional services. This is not intended to solicit the purchase or sale of any property. Any and all such warranties are hereby expressly disclaimed. Equal Housing Opportunity.

© Compass. All Rights Reserved. This information may not be copied, used or distributed without Compass' consent.